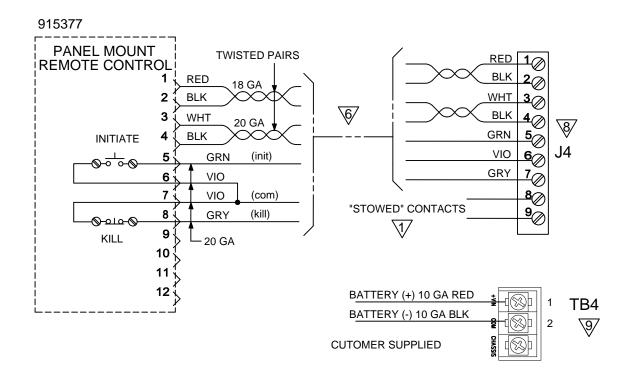
	REVISIONS					
ECN	REV	DESCRIPTION	DATE	BY/APPVL		
10207	00	NEW	09-07-10	DJB/JDN		

PANEL MOUNT (NFPA) ONLY




KIT 4236710

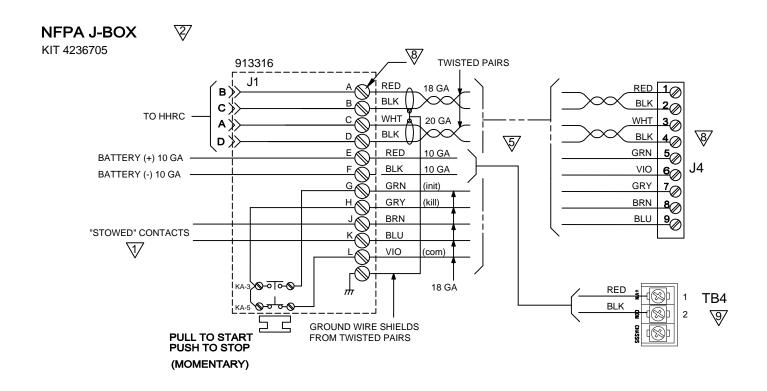


NOTES

- 1. USE SW2 POSITION 1 ON BASE BOARD TO SELECT OPEN OR CLOSED WHEN NESTED.
 - (SOFTWARE 6.3 AND HIGHER)
 - SW2-1 OPEN = CONTACTS CLOSED WHEN NESTED
 - SW2-1 CLOSED = CONTACTS OPEN WHEN NESTED.
 - 2 AMPS MAX CURRENT, 20 GA. MINIMUM CONDUCTOR.
- 2. SW2 POSITION 2 ON BASE BOARD MUST BE OPEN (NFPA MODE)
- 3. SW2 POSITION 2 ON BASE BOARD MUST BE CLOSED (STANDARD MODE)
- 4. REMOVE JUMPER(S) IF REPLACED BY PARKING BRAKE INTERLOCK. G-H CLOSED WHEN BRAKE "ON". AVAILABLE IN STANDARD MODE ONLY.
- VERTICAL: 4032502 (30 FT. CABLE), 4032503 (50 FT. CABLE) ROOF-MOUNT: 4032505 (30 FT. CABLE), 4032506 (50 FT. CABLE)
- 6. 4032101 (20 FT. CABLE), 4032102 (50 FT. CABLE)
- 7. OPTIONAL DISABLE INPUT, CUSTOMER SUPPLIED CONTACTS. MUST HAVE CONTINUITY TO FUNCTION. WILL NOT ALLOW OPERATION IF OPEN, ACTS AS EMERGENCY STOP.
- 8. 4.4in-lbs, 0.5Nm
- 9. 20 in-lbs, 2.3Nm



	REVISIONS						
ECN	REV	DESCRIPTION	DATE	BY/APPVL			
10207	00	NEW	09-07-10	DJB/JDN			



NOTES

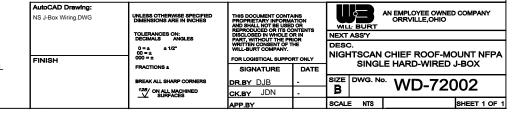
1. USE SW2 POSITION 1 ON BASE BOARD TO SELECT OPEN OR CLOSED WHEN NESTED.

(SOFTWARE 6.3 AND HIGHER)

SW2-1 OPEN = CONTACTS CLOSED WHEN NESTED

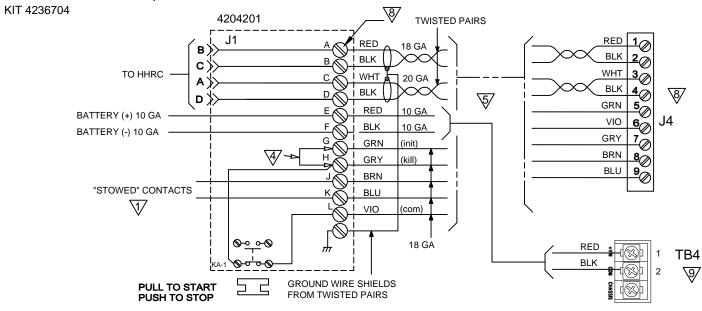
SW2-1 CLOSED = CONTACTS OPEN WHEN NESTED.

- 2. SW2 POSITION 2 ON BASE BOARD MUST BE OPEN (NFPA MODE)
- 3. SW2 POSITION 2 ON BASE BOARD MUST BE CLOSED (STANDARD MODE)
- 4. REMOVE JUMPER(S) IF REPLACED BY PARKING BRAKE INTERLOCK. G-H CLOSED WHEN BRAKE "ON". AVAILABLE IN STANDARD MODE ONLY.
- 5. VERTICAL: 4032502 (30 FT. CABLE), 4032503 (50 FT. CABLE) ROOF-MOUNT: 4032505 (30 FT. CABLE), 4032506 (50 FT. CABLE)
- 6. 4032101 (20 FT. CABLE), 4032102 (50 FT. CABLE)
- 7. OPTIONAL DISABLE INPUT, CUSTOMER SUPPLIED CONTACTS. MUST HAVE CONTINUITY TO FUNCTION. WILL NOT ALLOW OPERATION IF OPEN, ACTS AS EMERGENCY STOP.
- 8. 4.4in-lbs, 0.5Nm
- 9. 20 in-lbs, 2.3Nm



	REVISIONS					
ECN	REV	DESCRIPTION	DATE	BY/APPVL		
10207	00	NEW	09-07-10	DJB/JDN		





(SHOWN IN PULLED POSITION)

NOTES


1. USE SW2 POSITION 1 ON BASE BOARD TO SELECT OPEN OR CLOSED WHEN NESTED.

(SOFTWARE 6.3 AND HIGHER)

SW2-1 OPEN = CONTACTS CLOSED WHEN NESTED

SW2-1 CLOSED = CONTACTS OPEN WHEN NESTED.

- 2. SW2 POSITION 2 ON BASE BOARD MUST BE OPEN (NFPA MODE)
- 3. SW2 POSITION 2 ON BASE BOARD MUST BE CLOSED (STANDARD MODE)
- 4. REMOVE JUMPER(S) IF REPLACED BY PARKING BRAKE INTERLOCK. G-H CLOSED WHEN BRAKE "ON". AVAILABLE IN STANDARD MODE ONLY.
- 5. VERTICAL: 4032502 (30 FT. CABLE), 4032503 (50 FT. CABLE) ROOF-MOUNT: 4032505 (30 FT. CABLE), 4032506 (50 FT. CABLE)
- 6. 4032101 (20 FT. CABLE), 4032102 (50 FT. CABLE)
- 7. OPTIONAL DISABLE INPUT, CUSTOMER SUPPLIED CONTACTS. MUST HAVE CONTINUITY TO FUNCTION. WILL NOT ALLOW OPERATION IF OPEN, ACTS AS EMERGENCY STOP.
- 8. 4.4in-lbs, 0.5Nm
- 9. 20 in-lbs, 2.3Nm

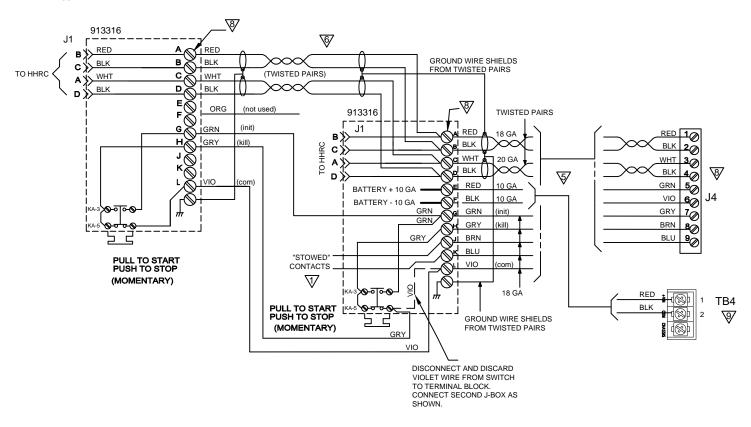


	REVISIONS					
ECN	REV	DESCRIPTION	DATE	BY/APPVL		
10207	00	NEW	09-07-10	DJB/JDN		

(2) NFPA J-BOXES

 \forall

KIT 4236711



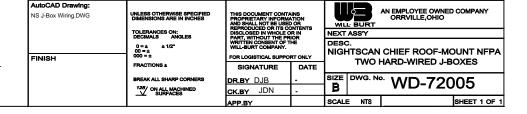
NOTES

 USE SW2 POSITION 1 ON BASE BOARD TO SELECT OPEN OR CLOSED WHEN NESTED. (SOFTWARE 6.3 AND HIGHER)

SW2-1 OPEN = CONTACTS CLOSED WHEN NESTED

SW2-1 CLOSED = CONTACTS OPEN WHEN NESTED. 2 AMPS MAX CURRENT, 20 GA. MINIMUM CONDUCTOR.

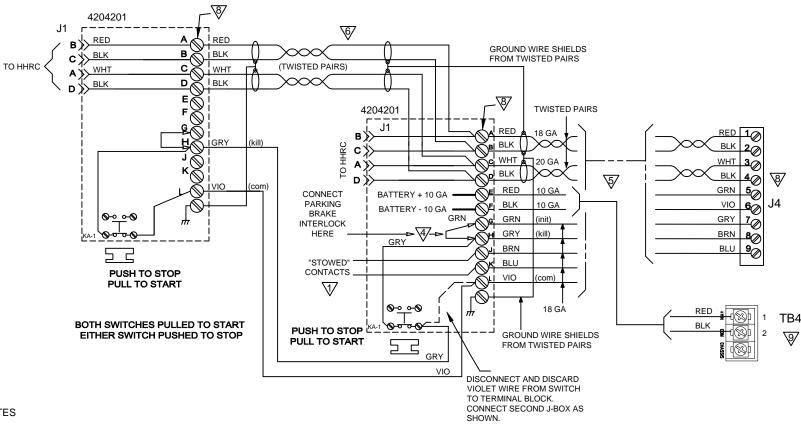
- 2. SW2 POSITION 2 ON BASE BOARD MUST BE OPEN (NFPA MODE)
- 3. SW2 POSITION 2 ON BASE BOARD MUST BE CLOSED (STANDARD MODE)
- REMOVE JUMPER(S) IF REPLACED BY PARKING BRAKE INTERLOCK. G-H CLOSED WHEN BRAKE "ON".
 AVAILABLE IN STANDARD MODE ONLY.
- VERTICAL: 4032502 (30 FT. CABLE), 4032503 (50 FT. CABLE)
 ROOF-MOUNT: 4032505 (30 FT. CABLE), 4032506 (50 FT. CABLE)
- 6. 4032101 (20 FT. CABLE), 4032102 (50 FT. CABLE)
- 7. OPTIONAL DISABLE INPUT, CUSTOMER SUPPLIED CONTACTS. MUST HAVE CONTINUITY TO FUNCTION. WILL NOT ALLOW OPERATION IF OPEN, ACTS AS EMERGENCY STOP.
- 8. 4.4in-lbs, 0.5Nm
- 9. 20 in-lbs, 2.3Nm



	REVISIONS					
ECN	REV	DESCRIPTION	DATE	BY/APPVL		
10207	00	NEW	09-07-10	DJB/JDN		

(2) STANDARD J-BOXES ③

KIT 4236712



NOTES

1. USE SW2 POSITION 1 ON BASE BOARD TO SELECT OPEN OR CLOSED WHEN NESTED. (SOFTWARE 6.3 AND HIGHER)

SW2-1 OPEN = CONTACTS CLOSED WHEN NESTED SW2-1 CLOSED = CONTACTS OPEN WHEN NESTED.

2 AMPS MAX CURRENT, 20 GA, MINIMUM CONDUCTOR.

- 2. SW2 POSITION 2 ON BASE BOARD MUST BE OPEN (NFPA MODE)
- 3. SW2 POSITION 2 ON BASE BOARD MUST BE CLOSED (STANDARD MODE)
- 4. REMOVE JUMPER(S) IF REPLACED BY PARKING BRAKE INTERLOCK. G-H CLOSED WHEN BRAKE "ON". AVAILABLE IN STANDARD MODE ONLY.
- 5. VERTICAL: 4032502 (30 FT. CABLE), 4032503 (50 FT. CABLE) ROOF-MOUNT: 4032505 (30 FT. CABLE), 4032506 (50 FT. CABLE)
- 6. 4032101 (20 FT. CABLE), 4032102 (50 FT. CABLE)
- 7. OPTIONAL DISABLE INPUT, CUSTOMER SUPPLIED CONTACTS. MUST HAVE CONTINUITY TO FUNCTION. WILL NOT ALLOW OPERATION IF OPEN, ACTS AS EMERGENCY STOP.
- 8. 4.4in-lbs, 0.5Nm
- 9. 20 in-lbs, 2.3Nm

AutoCAD Drawing: NS J-Box Wiring.DWG FINISH FRACTIONS ± BREAK ALL SHARP CORNERS ON ALL MACHINED SURFACES

DR.BY DJB

APP.BY

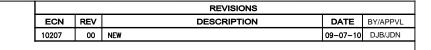
CK.BY JDN

AN EMPLOYEE OWNED COMPANY ORRVILLE, OHIO WILL BURT NEXT ASS'Y DESC.

NIGHTSCAN CHIEF ROOF-MOUNT STANDARD FOR LOGISTICAL SUPPORT ONLY TWO HARD-WIRED J-BOXES SIGNATURE DATE

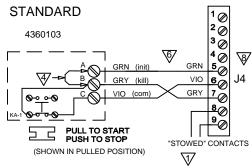
SIZE DWG. No. WD-72006 В

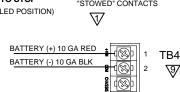
SHEET 1 OF 1 SCALE NTS



WIRELESS WITH STANDARD E-STOP

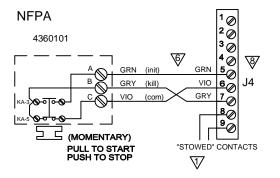


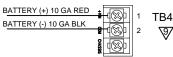




WIRELESS WITH NFPA E-STOP

KIT 4362101





NOTES

- USE SW2 POSITION 1 ON BASE BOARD TO SELECT OPEN OR CLOSED WHEN NESTED.
 (SOFTWARE 6.3 AND HIGHER)
 - SW2-1 OPEN = CONTACTS CLOSED WHEN NESTED SW2-1 CLOSED = CONTACTS OPEN WHEN NESTED.
 - SW2-1 CLOSED = CONTACTS OPEN WHEN NESTED.

 2 AMPS MAX CURRENT, 20 GA. MINIMUM CONDUCTOR.
- 2. SW2 POSITION 2 ON BASE BOARD MUST BE OPEN (NFPA MODE)
- 3. SW2 POSITION 2 ON BASE BOARD MUST BE CLOSED (STANDARD MODE)
- 4. REMOVE JUMPER(S) IF REPLACED BY PARKING BRAKE INTERLOCK. G-H CLOSED WHEN BRAKE "ON". AVAILABLE IN STANDARD MODE ONLY.
- 5. VERTICAL: 4032502 (30 FT. CABLE), 4032503 (50 FT. CABLE) ROOF-MOUNT: 4032505 (30 FT. CABLE), 4032506 (50 FT. CABLE)
- 6. 4032101 (20 FT. CABLE), 4032102 (50 FT. CABLE)
- 7. OPTIONAL DISABLE INPUT, CUSTOMER SUPPLIED CONTACTS. MUST HAVE CONTINUITY TO FUNCTION. WILL NOT ALLOW OPERATION IF OPEN, ACTS AS EMERGENCY STOP.
- 8. 4.4in-lbs, 0.5Nm
- 9. 20 in-lbs, 2.3Nm

PROGRAMMING THE HHRC WIRELESS ADDRESS

- 1. SET THE DESIRED HHRC ADDRESS USING DIPSWITCH S3 ON THE BASE BOARD.
- 2. TURN BASE UNIT POWER ON.
- PRESS THE MAST UP AND MAST DOWN BUTTONS SIMULTANEOUSLY FOR ONE SECOND. THE LED ON THE HHRC WILL FLASH RED AND GREEN.

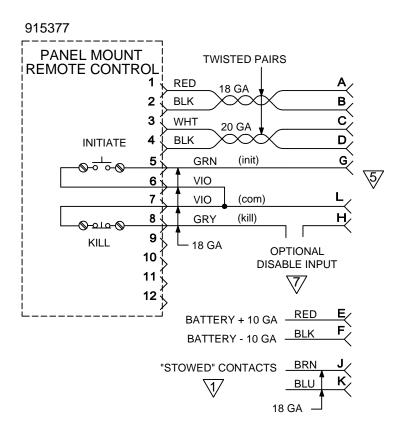
AutoCAD Drawing: NS J-Box Wiring.DWG	UNLESS OTHERWISE SPECIFIED DIMENSIONS ARE IN INCHES	THIS DOCUMENT CONTAINS PROPRIETARY INFORMATION AND SHALL NOT BE USED OR REPRODUCED OR ITS CONTENTS DISCLOSED IN WHOLE OR IN PART, WITHOUT THE PRIOR		AN EMPLOYEE OWNED COMPANY ORRVILLE,OHIO			
	TOLERANCES ON: DECIMALS ANGLES			NEXT	ASSY		
	0 = ± ±1/2° 00 = ±	WRITTEN CONSENT OF TI WILL-BURT COMPANY.		DESC		CHIEF ROOF-M	OUNT NEPA
FINISH	000 = ±	FOR LOGISTICAL SUPPOR	RTONLY				
	FRACTIONS ±	SIGNATURE	DATE	WIRELESS HHRC, NFPA OR STANDAI			STANDARD
	BREAK ALL SHARP CORNERS	DR.BY DJB			DWG. No	° WD-720	107
	ON ALL MACHINED SURFACES	CK.BY JDN	-	ß	B 44D-12001		,01
		APP.BY		SCALE	E NTS	_	SHEET 1 OF 1

		REVISIONS		
ECN	REV	DESCRIPTION	DATE	BY/APPVL
10207	00	NEW	09-07-10	DJB/JDN

PANEL MOUNT (NFPA) ONLY



KIT 4236713

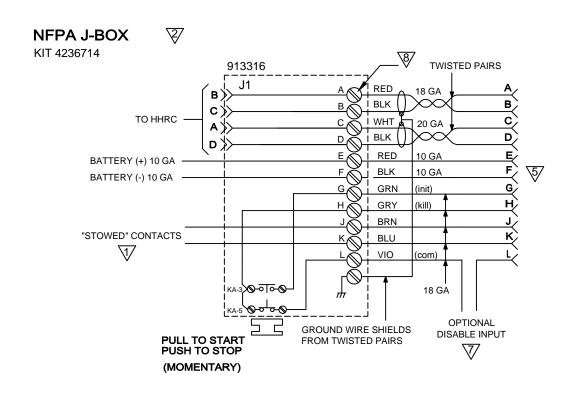


NOTES

- USE SW2 POSITION 1 ON BASE BOARD TO SELECT OPEN OR CLOSED WHEN NESTED. (SOFTWARE 6.3 AND HIGHER)
 - (SOF I WARE 6.3 AND RIGHER)
 - SW2-1 OPEN = CONTACTS CLOSED WHEN NESTED
 - SW2-1 CLOSED = CONTACTS OPEN WHEN NESTED.
 - 2 AMPS MAX CURRENT, 20 GA. MINIMUM CONDUCTOR.
- 2. SW2 POSITION 2 ON BASE BOARD MUST BE OPEN (NFPA MODE)
 3. SW2 POSITION 2 ON BASE BOARD MUST BE CLOSED (STANDARD MODE)
- REMOVE JUMPER(S) IF REPLACED BY PARKING BRAKE INTERLOCK. G-H CLOSED WHEN BRAKE "ON". AVAILABLE IN STANDARD MODE ONLY.
- VERTICAL: 4032502 (30 FT. CABLE), 4032503 (50 FT. CABLE) ROOF-MOUNT: 4032505 (30 FT. CABLE), 4032506 (50 FT. CABLE)
- 6. 4032101 (20 FT. CABLE), 4032102 (50 FT. CABLE)
- 7. OPTIONAL DISABLE INPUT, CUSTOMER SUPPLIED CONTACTS. MUST HAVE CONTINUITY TO FUNCTION. WILL NOT ALLOW OPERATION IF OPEN, ACTS AS EMERGENCY STOP.
- 8. 4.4in-lbs, 0.5Nm
- 9. 20 in-lbs, 2.3Nm

AutoCAD Drawing: NS J-Box Wiring.DWG	UNLESS OTHERWISE SPECIFIED DIMENSIONS ARE IN INCHES	THIS DOCUMENT CONTA PROPRIETARY INFORMA AND SHALL NOT BE USED REPRODUCED OR ITS CO	TION OR	WILL BUF)	N EMPLOYEE OWNED COMPANY ORRVILLE,OHIO	
	TOLERANCES ON: DECIMALS ANGLES	ANCES ON: LIS ANGLES L			NEXT ASS'Y		
FINISH	0 = ± ± 1/2* 00 = ± 000 = ±				N CHIEF VERTICAL NEPA		
	FRACTIONS ±	SIGNATURE	DATE	SINGLE HARD-WIRED PANEL MOUN			
	BREAK ALL SHARP CORNERS	DR.BY DJB		SIZE DWG	No.	WD-72021	
	125/ ON ALL MACHINED SURFACES	CK.BY JDN		B		VVD-72021	
		APP.BY		SCALE NT	<u>. T</u>	SHEET 1 OF 1	

	REVISIONS					
ECN	REV	DESCRIPTION	DATE	BY/APPVL		
10207	00	NEW	09-07-10	DJB/JDN		



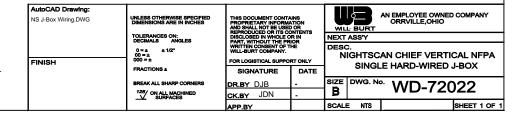
NOTES

 USE SW2 POSITION 1 ON BASE BOARD TO SELECT OPEN OR CLOSED WHEN NESTED. (SOFTWARE 6.3 AND HIGHER)

SW2-1 OPEN = CONTACTS CLOSED WHEN NESTED

SW2-1 CLOSED = CONTACTS OPEN WHEN NESTED.

- 2. SW2 POSITION 2 ON BASE BOARD MUST BE OPEN (NFPA MODE)
- 3. SW2 POSITION 2 ON BASE BOARD MUST BE CLOSED (STANDARD MODE)
- 4. REMOVE JUMPER(S) IF REPLACED BY PARKING BRAKE INTERLOCK. G-H CLOSED WHEN BRAKE "ON". AVAILABLE IN STANDARD MODE ONLY.
- 5. VERTICAL: 4032502 (30 FT. CABLE), 4032503 (50 FT. CABLE) ROOF-MOUNT: 4032505 (30 FT. CABLE), 4032506 (50 FT. CABLE)
- 6. 4032101 (20 FT. CABLE), 4032102 (50 FT. CABLE)
- 7. OPTIONAL DISABLE INPUT, CUSTOMER SUPPLIED CONTACTS. MUST HAVE CONTINUITY TO FUNCTION. WILL NOT ALLOW OPERATION IF OPEN, ACTS AS EMERGENCY STOP.
- 8. 4.4in-lbs, 0.5Nm
- 9. 20 in-lbs, 2.3Nm



	REVISIONS					
ECN	REV	DESCRIPTION	DATE	BY/APPVL		
10207	00	NEW	09-07-10	DJB/JDN		

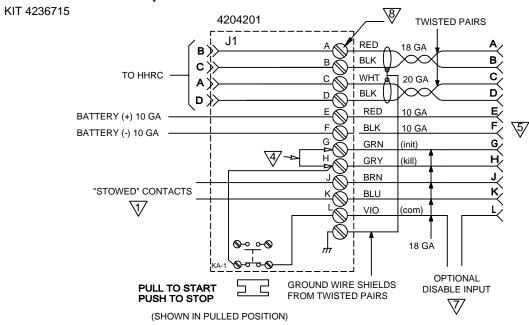
AN EMPLOYEE OWNED COMPANY ORRVILLE, OHIO

WD-72023

SHEET 1 OF 1

SINGLE HARD-WIRED J-BOX





NOTES


1. USE SW2 POSITION 1 ON BASE BOARD TO SELECT OPEN OR CLOSED WHEN NESTED.

(SOFTWARE 6.3 AND HIGHER)

SW2-1 OPEN = CONTACTS CLOSED WHEN NESTED

SW2-1 CLOSED = CONTACTS OPEN WHEN NESTED.

- 2. SW2 POSITION 2 ON BASE BOARD MUST BE OPEN (NFPA MODE)
- 3. SW2 POSITION 2 ON BASE BOARD MUST BE CLOSED (STANDARD MODE)
- 4. REMOVE JUMPER(S) IF REPLACED BY PARKING BRAKE INTERLOCK. G-H CLOSED WHEN BRAKE "ON". AVAILABLE IN STANDARD MODE ONLY.
- 5. VERTICAL: 4032502 (30 FT. CABLE), 4032503 (50 FT. CABLE) ROOF-MOUNT: 4032505 (30 FT. CABLE), 4032506 (50 FT. CABLE)
- 6. 4032101 (20 FT. CABLE), 4032102 (50 FT. CABLE)
- 7. OPTIONAL DISABLE INPUT, CUSTOMER SUPPLIED CONTACTS. MUST HAVE CONTINUITY TO FUNCTION. WILL NOT ALLOW OPERATION IF OPEN, ACTS AS EMERGENCY STOP.
- 8. 4.4in-lbs, 0.5Nm
- 9. 20 in-lbs, 2.3Nm

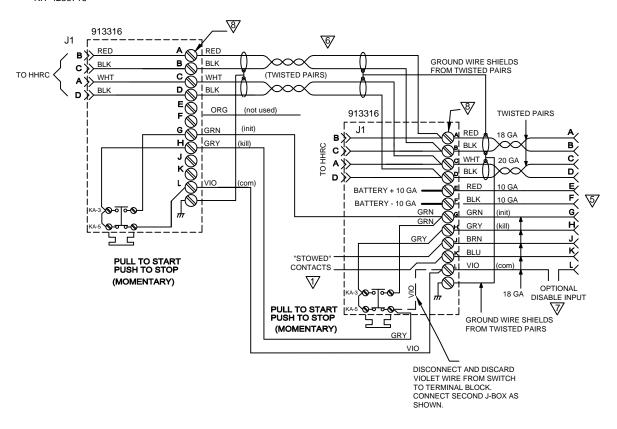


	REVISIONS					
ECN	REV	DESCRIPTION	DATE	BY/APPVL		
10207	00	NEW	09-07-10	DJB/JDN		

(2) NFPA J-BOXES

 \forall

KIT 4236716




NOTES

 USE SW2 POSITION 1 ON BASE BOARD TO SELECT OPEN OR CLOSED WHEN NESTED. (SOFTWARE 6.3 AND HIGHER)

SW2-1 OPEN = CONTACTS CLOSED WHEN NESTED SW2-1 CLOSED = CONTACTS OPEN WHEN NESTED.

2 AMPS MAX CURRENT, 20 GA. MINIMUM CONDUCTOR.

- 2. SW2 POSITION 2 ON BASE BOARD MUST BE OPEN (NFPA MODE)
- 3. SW2 POSITION 2 ON BASE BOARD MUST BE CLOSED (STANDARD MODE)
- REMOVE JUMPER(S) IF REPLACED BY PARKING BRAKE INTERLOCK. G-H CLOSED WHEN BRAKE "ON".
 AVAILABLE IN STANDARD MODE ONLY.
- VERTICAL: 4032502 (30 FT. CABLE), 4032503 (50 FT. CABLE) ROOF-MOUNT: 4032505 (30 FT. CABLE), 4032506 (50 FT. CABLE)
- 6. 4032101 (20 FT. CABLE), 4032102 (50 FT. CABLE)
- 7. OPTIONAL DISABLE INPUT, CUSTOMER SUPPLIED CONTACTS. MUST HAVE CONTINUITY TO FUNCTION. WILL NOT ALLOW OPERATION IF OPEN, ACTS AS EMERGENCY STOP.
- 8. 4.4in-lbs, 0.5Nm
- 9. 20 in-lbs, 2.3Nm



AN EMPLOYEE OWNED COMPANY ORRVILLE,OHIO
NEXT ASSY
DESC.
NIGHTSCAN CHIEF VERTICAL NFPA
TWO HARD-WIRED J-BOXES

WILL-BURT COMPANY.

NIGHTSCAN CHIEF VERTICAL NFPA

TWO HARD-WIRED J-BOXES

TWO HARD-WIRED J-BOXES

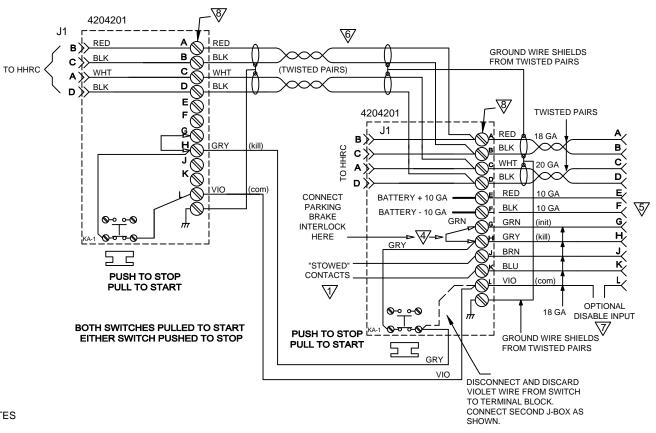
SIZE DWG. No. WD-72025

SCALE NTS SHEET 1 OF 1

	REVISIONS					
ECN	REV	DESCRIPTION	DATE	BY/APPVL		
10207	00	NEW	09-07-10	DJB/JDN		

(2) STANDARD J-BOXES ③

KIT 4236717



NOTES

1. USE SW2 POSITION 1 ON BASE BOARD TO SELECT OPEN OR CLOSED WHEN NESTED. (SOFTWARE 6.3 AND HIGHER)

SW2-1 OPEN = CONTACTS CLOSED WHEN NESTED SW2-1 CLOSED = CONTACTS OPEN WHEN NESTED.

2 AMPS MAX CURRENT, 20 GA, MINIMUM CONDUCTOR.

- 2. SW2 POSITION 2 ON BASE BOARD MUST BE OPEN (NFPA MODE)
- 3. SW2 POSITION 2 ON BASE BOARD MUST BE CLOSED (STANDARD MODE)
- 4. REMOVE JUMPER(S) IF REPLACED BY PARKING BRAKE INTERLOCK. G-H CLOSED WHEN BRAKE "ON". AVAILABLE IN STANDARD MODE ONLY.
- 5. VERTICAL: 4032502 (30 FT. CABLE), 4032503 (50 FT. CABLE) ROOF-MOUNT: 4032505 (30 FT. CABLE), 4032506 (50 FT. CABLE)
- 6. 4032101 (20 FT. CABLE), 4032102 (50 FT. CABLE)
- 7. OPTIONAL DISABLE INPUT, CUSTOMER SUPPLIED CONTACTS. MUST HAVE CONTINUITY TO FUNCTION. WILL NOT ALLOW OPERATION IF OPEN, ACTS AS EMERGENCY STOP.
- 8. 4.4in-lbs, 0.5Nm
- 9. 20 in-lbs, 2.3Nm

AutoCAD Drawing: NS J-Box Wiring.DWG FINISH FRACTIONS ± BREAK ALL SHARP CORNERS ON ALL MACHINED SURFACES

NEXT ASS'Y

DR.BY DJB

APP.BY

CK.BY JDN

AN EMPLOYEE OWNED COMPANY ORRVILLE, OHIO WILL BURT

NIGHTSCAN CHIEF VERTICAL STANDARD

FOR LOGISTICAL SUPPORT ONLY TWO HARD-WIRED J-BOXES SIGNATURE

SIZE DWG. No. WD-72026 В

SHEET 1 OF 1 SCALE NTS