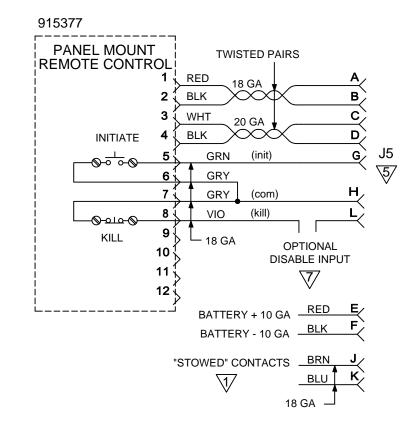
	REVISIONS							
ECN	REV	DESCRIPTION	DATE	BY/APPVL				
10207	00	NEW	09-07-10	DJB/JDN				

PANEL MOUNT (NFPA) ONLY

KIT 4053502



 \bigtriangledown

NOTES

1. USE SW1 POSITION 6 ON BASE BOARD TO SELECT OPEN OR CLOSED WHEN NESTED.	
(SOFTWARE 6.3 AND HIGHER)	
SW1-6 OPEN = CONTACTS CLOSED WHEN NESTED	
SW1-6 CLOSED = CONTACTS OPEN WHEN NESTED.	
2 AMPS MAX CURRENT, 20 GA. MINIMUM CONDUCTOR.	
2. SW1 POSITION 5 ON BASE BOARD MUST BE OPEN (NFPA MODE)	AutoCAD Drawing:
3. SW1 POSITION 5 ON BASE BOARD MUST BE CLOSED (STANDARD MODE)	NS J-Box Wiring.DWG
4. REMOVE JUMPER(S) IF REPLACED BY PARKING BRAKE INTERLOCK. G-L CLOSED WHEN BRAKE "ON".	
5. 4032502 (30 FT. CABLE), 4032503 (50 FT. CABLE). TO J5 ON POWERLITE BASE BOARD.	
6. 4032101 (20 FT. CABLE), 4032102 (50 FT. CABLE)	
7. OPTIONAL DISABLE INPUT, CUSTOMER SUPPLIED CONTACTS. MUST HAVE CONTINUITY TO FUNCTION. WILL	FINISH
NOT ALLOW OPERATION IF OPEN, ACTS AS EMERGENCY STOP.	
8. 4.4in-lbs, 0.5Nm	

9. 20 in-lbs, 2.3Nm

AutoCAD Drawing: NS J-Box Wiring.DWG	UNLESS OTHERWISE SPECIFIED DIMENSIONS ARE IN INCHES	THIS DOCUMENT CONTA PROPRIETARY INFORM AND SHALL NOT BE USEL REPRODUCED OR ITS CO	OR	- Wil		AN EMPLOYEE OWNE ORRVILLE,OHIO	D COMPANY
	TOLERANCES ON: DECIMALS ANGLES	DISCLOSED IN WHOLE C	RIN	NEXT	ASSY		
FINISH	0=± ±1/2* 00=±	WRITTEN CONSENT OF THE WILL-BURT COMPANY. FOR LOGISTICAL SUPPORT ONLY		DESC. NIGHTSCAN POWERLITE NFPA SINGLE HARD-WIRED PANEL MOUNT			
	FRACTIONS ±	SIGNATURE	DATE	"			
	BREAK ALL SHARP CORNERS	DR.BY DJB	-		DWG. No	" WD-72	2101
	125/ ON ALL MACHINED	CK.BY JDN	-	В		VVD-12	. 101
		APP.BY		SCAL	E NTS		SHEET 1 OF 1

	REVISIONS							
ECN	REV	DESCRIPTION	DATE	BY/APPVL				
10207	00	NEW	09-07-10	DJB/JDN				

AN EMPLOYEE OWNED COMPANY ORRVILLE,OHIO

WD-72102

SHEET 1 OF 1

NIGHTSCAN POWERLITE NFPA

SINGLE HARD-WIRED J-BOX

WILL BURT

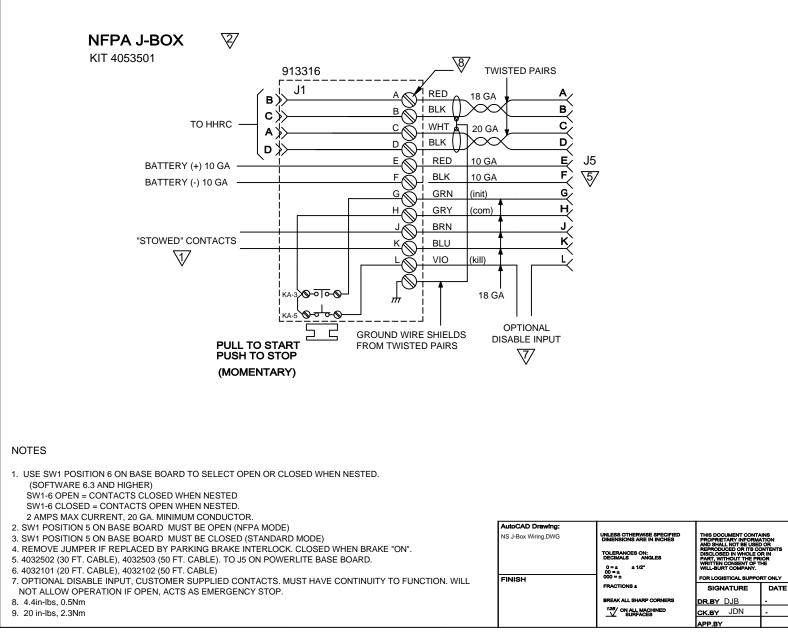
SIZE DWG. No.

SCALE NTS

NEXT ASS'Y

DESC.

В



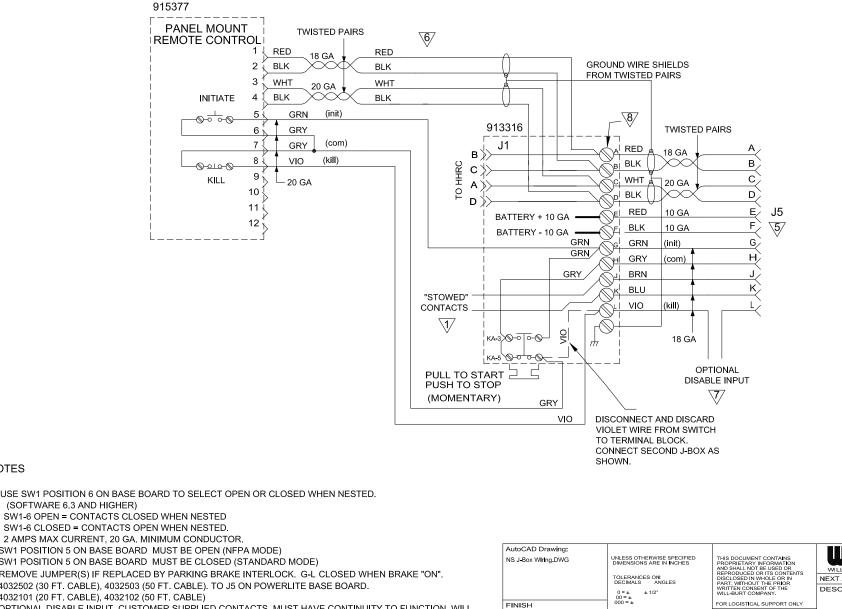
REVISIONS							
ECN	REV	DESCRIPTION	DATE	BY/APPVL			
10207	00	NEW	09-07-10	DJB/JDN			

STANDARD J-BOX 😵 KIT 4053512 8/ 4204203 TWISTED PAIRS J1 RED А 18 GA в BLK B Β. С TO HHRC c) С I WHT 20 GA Α D BLK D, D F RED J5 F 10 GA BATTERY (+) 10 GA 5/ F BLK 10 GA BATTERY (-) 10 GA G G) GRN (init) ₩-₽ H) GRY (com) BRN "STOWED" CONTACTS K) BLU 17 VIO (kill) 18 GA π <u>0-0-0-</u>6 OPTIONAL GROUND WIRE SHIELDS 2 Ц PULL TO START DISABLE INPUT FROM TWISTED PAIRS PUSH TO STOP ∇ (SHOWN IN PULLED POSITION) NOTES 1. USE SW1 POSITION 6 ON BASE BOARD TO SELECT OPEN OR CLOSED WHEN NESTED. (SOFTWARE 6.3 AND HIGHER) SW1-6 OPEN = CONTACTS CLOSED WHEN NESTED SW1-6 CLOSED = CONTACTS OPEN WHEN NESTED. 2 AMPS MAX CURRENT, 20 GA. MINIMUM CONDUCTOR. AutoCAD Drawing: 2. SW1 POSITION 5 ON BASE BOARD MUST BE OPEN (NFPA MODE) AN EMPLOYEE OWNED COMPANY ORRVILLE,OHIO NS J-Box Wiring.DWG UNLESS OTHERWISE SPECIFIE DIMENSIONS ARE IN INCHES THIS DOCUMENT CONTAINS PROPRIETARY INFORMATION AND SHALL NOT BE USED OR REPRODUCED OR ITS CONTENTS 3. SW1 POSITION 5 ON BASE BOARD MUST BE CLOSED (STANDARD MODE) WILL BURT 4. REMOVE JUMPER IF REPLACED BY PARKING BRAKE INTERLOCK. CLOSED WHEN BRAKE "ON". TOLERANCES ON: DECIMALS ANGLES NEXT ASS'Y 5. 4032502 (30 FT. CABLE), 4032503 (50 FT. CABLE). TO J5 ON POWERLITE BASE BOARD. DESC 0=± 00=± 000=± ± 1/21 6. 4032101 (20 FT. CABLE), 4032102 (50 FT. CABLE) NIGHTSCAN POWERLITE STANDARD FOR LOGISTICAL SUPPORT ONLY FINISH 7. OPTIONAL DISABLE INPUT, CUSTOMER SUPPLIED CONTACTS. MUST HAVE CONTINUITY TO FUNCTION. WILL SINGLE HARD-WIRED J-BOX FRACTIONS ± SIGNATURE DATE NOT ALLOW OPERATION IF OPEN, ACTS AS EMERGENCY STOP. SIZE DWG. No. BREAK ALL SHARP CORNERS DR.BY DJB 8. 4.4in-lbs, 0.5Nm WD-72103 В SURFACES CK.BY JDN 9. 20 in-lbs, 2.3Nm SHEET 1 OF 1 APP.BY SCALE NTS

REVISIONS					
ECN	REV	DESCRIPTION	DATE	BY/APPVL	
10207	00	NEW	09-07-10	DJB/JDN	

NFPA J-BOX & PANEL MOUNT 2⁄

KIT 4053503



NOTES

1. USE SW1 POSITION 6 ON BASE BOARD TO SELECT OPEN OR CLOSED WHEN NESTED.

(SOFTWARE 6.3 AND HIGHER)

SW1-6 OPEN = CONTACTS CLOSED WHEN NESTED

SW1-6 CLOSED = CONTACTS OPEN WHEN NESTED.

2. SW1 POSITION 5 ON BASE BOARD MUST BE OPEN (NFPA MODE)

3. SW1 POSITION 5 ON BASE BOARD MUST BE CLOSED (STANDARD MODE)

4. REMOVE JUMPER(S) IF REPLACED BY PARKING BRAKE INTERLOCK. G-L CLOSED WHEN BRAKE "ON".

5. 4032502 (30 FT. CABLE), 4032503 (50 FT. CABLE). TO J5 ON POWERLITE BASE BOARD.

6. 4032101 (20 FT. CABLE), 4032102 (50 FT. CABLE)

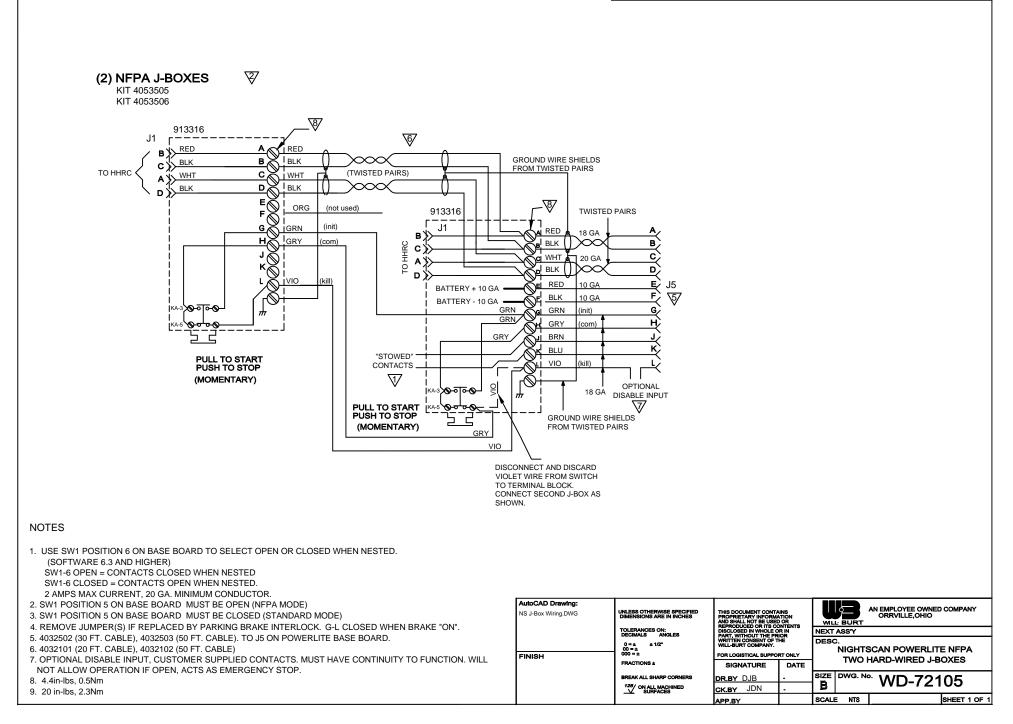
7. OPTIONAL DISABLE INPUT, CUSTOMER SUPPLIED CONTACTS. MUST HAVE CONTINUITY TO FUNCTION. WILL NOT ALLOW OPERATION IF OPEN, ACTS AS EMERGENCY STOP.

8. 4.4in-lbs, 0.5Nm

9. 20 in-lbs, 2.3Nm

AutoCAD Drawing: NS J-Box Wiring DWG	UNLESS OTHERWISE SPECIFIED	THIS DOCUMENT CONTA				AN EMPLOYEE OWNED COMPANY
	DIMENSIONS ARE IN INCHES	PROPRIETARY INFORMA AND SHALL NOT BE USED REPRODUCED OR ITS CC DISCLOSED IN WHOLE O	OR		BURT	ORRVILLE,OHIO
FINISH	DECIMALS ANGLES 0 = ± ± 1/2° 000 = ± FRACTIONS ±	PART, WITHOUT THE PRIOR WRITTEN CONSENT OF THE WILL-BURT COMPANY. FOR LOGISTICAL SUPPORT ONLY SIGNATURE DATE		DESC. NIGHTSCAN POWERLITE NFPA HARD-WIRED J-BOX AND PANEL MOUNT		
	BREAK ALL SHARP CORNERS	DR.BY DJB CK.BY JDN	- -	SIZE C	DWG. No	[•] WD-72104
		APP.BY		SCALE	NTS	SHEET 1 OF 1

	REVISIONS						
ECN	REV	DESCRIPTION	DATE	BY/APPVL			
10207	00	NEW	09-07-10	DJB/JDN			



	REVISIONS							
ECN	REV	DESCRIPTION	DATE	BY/APPVL				
10207	00	NEW	09-07-10	DJB/JDN				

