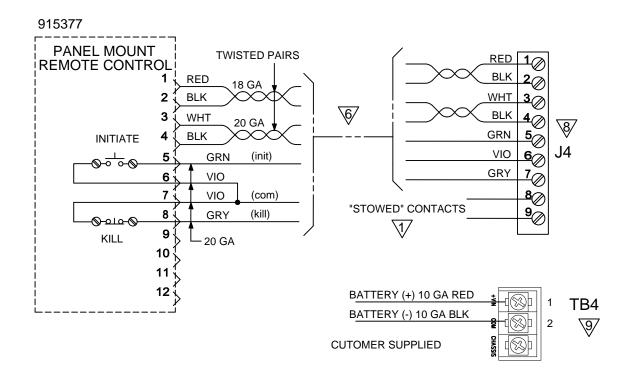
	REVISIONS				
ECN	REV	DESCRIPTION	DATE	BY/APPVL	
10207	00	NEW	09-07-10	DJB/JDN	

PANEL MOUNT (NFPA) ONLY




KIT 4236710

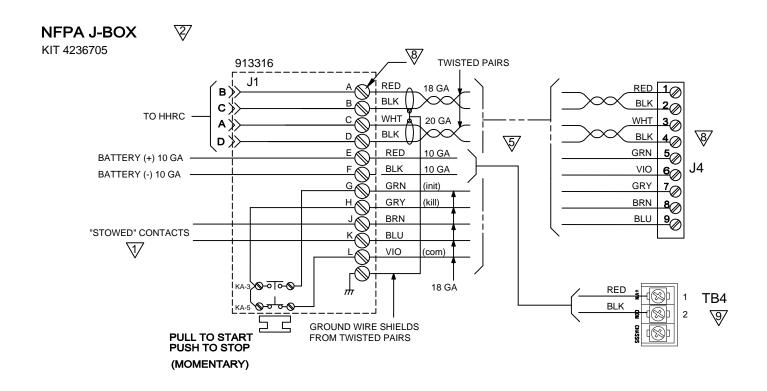


NOTES

- 1. USE SW2 POSITION 1 ON BASE BOARD TO SELECT OPEN OR CLOSED WHEN NESTED.
 - (SOFTWARE 6.3 AND HIGHER)
 - SW2-1 OPEN = CONTACTS CLOSED WHEN NESTED
 - SW2-1 CLOSED = CONTACTS OPEN WHEN NESTED.
 - 2 AMPS MAX CURRENT, 20 GA. MINIMUM CONDUCTOR.
- 2. SW2 POSITION 2 ON BASE BOARD MUST BE OPEN (NFPA MODE)
- 3. SW2 POSITION 2 ON BASE BOARD MUST BE CLOSED (STANDARD MODE)
- 4. REMOVE JUMPER(S) IF REPLACED BY PARKING BRAKE INTERLOCK. G-H CLOSED WHEN BRAKE "ON". AVAILABLE IN STANDARD MODE ONLY.
- VERTICAL: 4032502 (30 FT. CABLE), 4032503 (50 FT. CABLE) ROOF-MOUNT: 4032505 (30 FT. CABLE), 4032506 (50 FT. CABLE)
- 6. 4032101 (20 FT. CABLE), 4032102 (50 FT. CABLE)
- 7. OPTIONAL DISABLE INPUT, CUSTOMER SUPPLIED CONTACTS. MUST HAVE CONTINUITY TO FUNCTION. WILL NOT ALLOW OPERATION IF OPEN, ACTS AS EMERGENCY STOP.
- 8. 4.4in-lbs, 0.5Nm
- 9. 20 in-lbs, 2.3Nm



	REVISIONS					
ECN	REV	DESCRIPTION	DATE	BY/APPVL		
10207	00	NEW	09-07-10	DJB/JDN		



NOTES

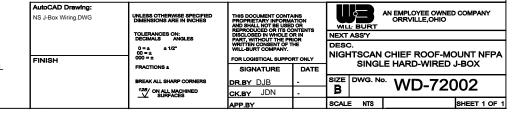
1. USE SW2 POSITION 1 ON BASE BOARD TO SELECT OPEN OR CLOSED WHEN NESTED.

(SOFTWARE 6.3 AND HIGHER)

SW2-1 OPEN = CONTACTS CLOSED WHEN NESTED

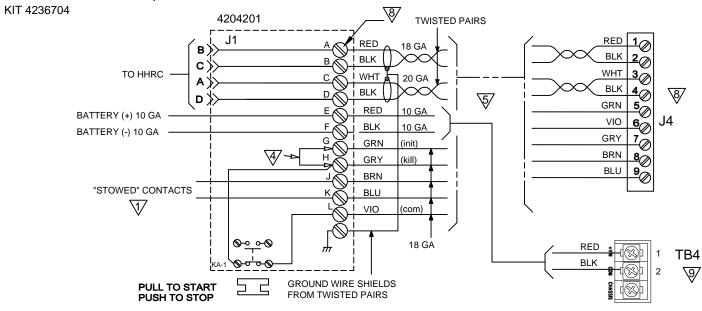
SW2-1 CLOSED = CONTACTS OPEN WHEN NESTED.

- 2. SW2 POSITION 2 ON BASE BOARD MUST BE OPEN (NFPA MODE)
- 3. SW2 POSITION 2 ON BASE BOARD MUST BE CLOSED (STANDARD MODE)
- 4. REMOVE JUMPER(S) IF REPLACED BY PARKING BRAKE INTERLOCK. G-H CLOSED WHEN BRAKE "ON". AVAILABLE IN STANDARD MODE ONLY.
- 5. VERTICAL: 4032502 (30 FT. CABLE), 4032503 (50 FT. CABLE) ROOF-MOUNT: 4032505 (30 FT. CABLE), 4032506 (50 FT. CABLE)
- 6. 4032101 (20 FT. CABLE), 4032102 (50 FT. CABLE)
- 7. OPTIONAL DISABLE INPUT, CUSTOMER SUPPLIED CONTACTS. MUST HAVE CONTINUITY TO FUNCTION. WILL NOT ALLOW OPERATION IF OPEN, ACTS AS EMERGENCY STOP.
- 8. 4.4in-lbs, 0.5Nm
- 9. 20 in-lbs, 2.3Nm



	REVISIONS					
ECN	REV	DESCRIPTION	DATE	BY/APPVL		
10207	00	NEW	09-07-10	DJB/JDN		





(SHOWN IN PULLED POSITION)

NOTES


1. USE SW2 POSITION 1 ON BASE BOARD TO SELECT OPEN OR CLOSED WHEN NESTED.

(SOFTWARE 6.3 AND HIGHER)

SW2-1 OPEN = CONTACTS CLOSED WHEN NESTED

SW2-1 CLOSED = CONTACTS OPEN WHEN NESTED.

- 2. SW2 POSITION 2 ON BASE BOARD MUST BE OPEN (NFPA MODE)
- 3. SW2 POSITION 2 ON BASE BOARD MUST BE CLOSED (STANDARD MODE)
- 4. REMOVE JUMPER(S) IF REPLACED BY PARKING BRAKE INTERLOCK. G-H CLOSED WHEN BRAKE "ON". AVAILABLE IN STANDARD MODE ONLY.
- 5. VERTICAL: 4032502 (30 FT. CABLE), 4032503 (50 FT. CABLE) ROOF-MOUNT: 4032505 (30 FT. CABLE), 4032506 (50 FT. CABLE)
- 6. 4032101 (20 FT. CABLE), 4032102 (50 FT. CABLE)
- 7. OPTIONAL DISABLE INPUT, CUSTOMER SUPPLIED CONTACTS. MUST HAVE CONTINUITY TO FUNCTION. WILL NOT ALLOW OPERATION IF OPEN, ACTS AS EMERGENCY STOP.
- 8. 4.4in-lbs, 0.5Nm
- 9. 20 in-lbs, 2.3Nm

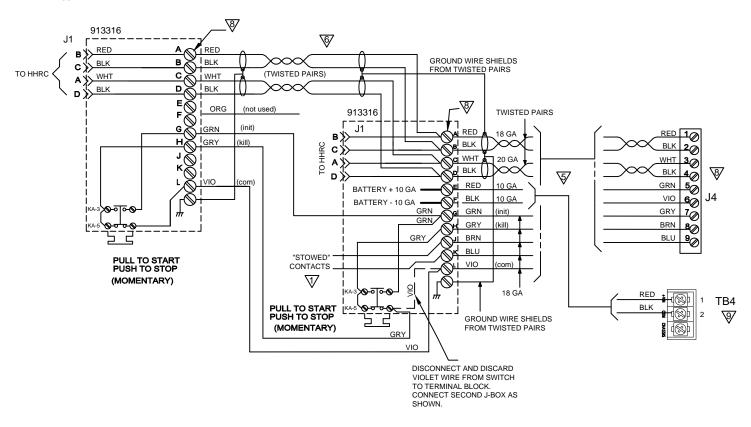


REVISIONS					
ECN	REV	DESCRIPTION	DATE	BY/APPVL	
10207	00	NEW	09-07-10	DJB/JDN	

(2) NFPA J-BOXES

 \forall

KIT 4236711



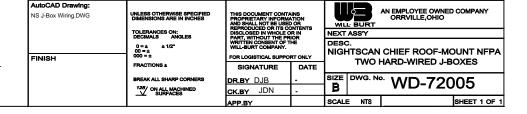
NOTES

 USE SW2 POSITION 1 ON BASE BOARD TO SELECT OPEN OR CLOSED WHEN NESTED. (SOFTWARE 6.3 AND HIGHER)

SW2-1 OPEN = CONTACTS CLOSED WHEN NESTED

SW2-1 CLOSED = CONTACTS OPEN WHEN NESTED. 2 AMPS MAX CURRENT, 20 GA. MINIMUM CONDUCTOR.

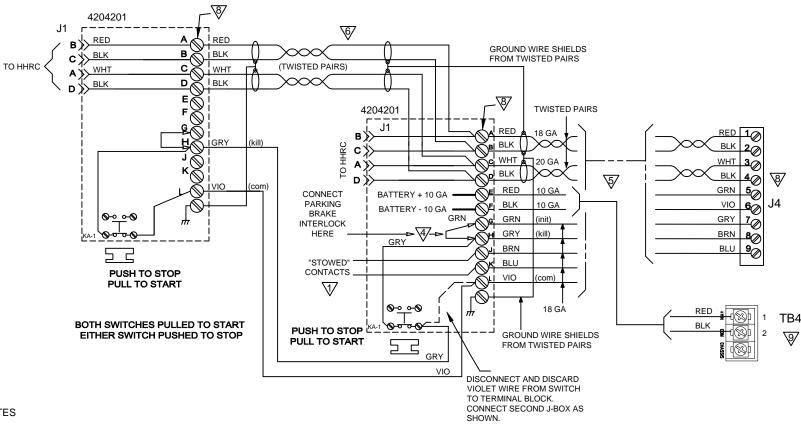
- 2. SW2 POSITION 2 ON BASE BOARD MUST BE OPEN (NFPA MODE)
- 3. SW2 POSITION 2 ON BASE BOARD MUST BE CLOSED (STANDARD MODE)
- REMOVE JUMPER(S) IF REPLACED BY PARKING BRAKE INTERLOCK. G-H CLOSED WHEN BRAKE "ON".
 AVAILABLE IN STANDARD MODE ONLY.
- VERTICAL: 4032502 (30 FT. CABLE), 4032503 (50 FT. CABLE)
 ROOF-MOUNT: 4032505 (30 FT. CABLE), 4032506 (50 FT. CABLE)
- 6. 4032101 (20 FT. CABLE), 4032102 (50 FT. CABLE)
- 7. OPTIONAL DISABLE INPUT, CUSTOMER SUPPLIED CONTACTS. MUST HAVE CONTINUITY TO FUNCTION. WILL NOT ALLOW OPERATION IF OPEN, ACTS AS EMERGENCY STOP.
- 8. 4.4in-lbs, 0.5Nm
- 9. 20 in-lbs, 2.3Nm



	REVISIONS					
ECN	REV	DESCRIPTION	DATE	BY/APPVL		
10207	00	NEW	09-07-10	DJB/JDN		

(2) STANDARD J-BOXES ③

KIT 4236712



NOTES

1. USE SW2 POSITION 1 ON BASE BOARD TO SELECT OPEN OR CLOSED WHEN NESTED. (SOFTWARE 6.3 AND HIGHER)

SW2-1 OPEN = CONTACTS CLOSED WHEN NESTED SW2-1 CLOSED = CONTACTS OPEN WHEN NESTED.

2 AMPS MAX CURRENT, 20 GA, MINIMUM CONDUCTOR.

- 2. SW2 POSITION 2 ON BASE BOARD MUST BE OPEN (NFPA MODE)
- 3. SW2 POSITION 2 ON BASE BOARD MUST BE CLOSED (STANDARD MODE)
- 4. REMOVE JUMPER(S) IF REPLACED BY PARKING BRAKE INTERLOCK. G-H CLOSED WHEN BRAKE "ON". AVAILABLE IN STANDARD MODE ONLY.
- 5. VERTICAL: 4032502 (30 FT. CABLE), 4032503 (50 FT. CABLE) ROOF-MOUNT: 4032505 (30 FT. CABLE), 4032506 (50 FT. CABLE)
- 6. 4032101 (20 FT. CABLE), 4032102 (50 FT. CABLE)
- 7. OPTIONAL DISABLE INPUT, CUSTOMER SUPPLIED CONTACTS. MUST HAVE CONTINUITY TO FUNCTION. WILL NOT ALLOW OPERATION IF OPEN, ACTS AS EMERGENCY STOP.
- 8. 4.4in-lbs, 0.5Nm
- 9. 20 in-lbs, 2.3Nm

AutoCAD Drawing: NS J-Box Wiring.DWG FINISH FRACTIONS ± BREAK ALL SHARP CORNERS ON ALL MACHINED SURFACES

DR.BY DJB

APP.BY

CK.BY JDN

AN EMPLOYEE OWNED COMPANY ORRVILLE, OHIO WILL BURT NEXT ASS'Y DESC.

NIGHTSCAN CHIEF ROOF-MOUNT STANDARD FOR LOGISTICAL SUPPORT ONLY TWO HARD-WIRED J-BOXES SIGNATURE DATE

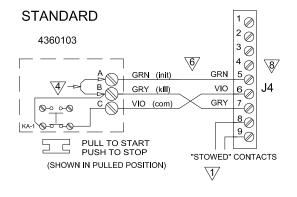
SIZE DWG. No. WD-72006 В

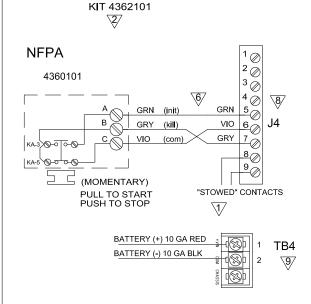
SHEET 1 OF 1 SCALE NTS

		REVISIONS		
ECN	REV	DESCRIPTION	DATE	BY/APPVL
10207	00	NEW	09-07-10	DJB/JDN
10840	Α	ADD WIRING DETAILS FOR NO E-STOP	12-19-11	DJB/JMK
11550	В	CABLE PART NUMBER RANGE EXPANDED.	03-29-13	DJB/JA

WIRELESS WITH STANDARD E-STOP

KIT 4362103 $\sqrt{3}$



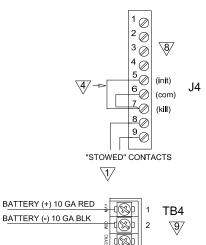


WIRELESS WITH NFPA E-STOP

WIRELESS HHRC ONLY

KIT 4362109





NOTES

1. USE SW2 POSITION 1 ON BASE BOARD TO SELECT OPEN OR CLOSED WHEN NESTED. (SOFTWARE 6.3 AND HIGHER)

BATTERY (+) 10 GA RED

BATTERY (-) 10 GA BLK

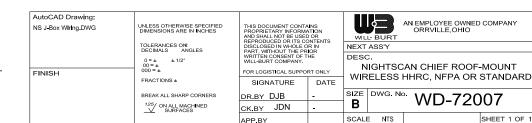
TB4

\9/

- SW2-1 OPEN = CONTACTS CLOSED WHEN NESTED
- SW2-1 CLOSED = CONTACTS OPEN WHEN NESTED.
- 2 AMPS MAX CURRENT, 20 GA. MINIMUM CONDUCTOR.
- 2. SW2 POSITION 2 ON BASE BOARD MUST BE OPEN (NFPA MODE)
- 3. SW2 POSITION 2 ON BASE BOARD MUST BE CLOSED (STANDARD MODE)
- 4. REMOVE JUMPER(S) IF REPLACED BY PARKING BRAKE INTERLOCK. G-H CLOSED WHEN BRAKE "ON". AVAILABLE IN STANDARD MODE ONLY.
- 5. CABLE PART NUMBER 403250x
- 6. CABLE PART NUMBER 452180x
- 7. OPTIONAL DISABLE INPUT, CUSTOMER SUPPLIED CONTACTS. MUST HAVE CONTINUITY TO FUNCTION. WILL NOT ALLOW OPERATION IF OPEN, ACTS AS EMERGENCY STOP.
- 8. 4.4in-lbs, 0.5Nm
- 9. 20 in-lbs, 2.3Nm

PROGRAMMING THE HHRC WIRELESS ADDRESS

- 1. SET THE DESIRED HHRC ADDRESS USING DIPSWITCH S3 ON THE BASE BOARD.
- 2. TURN BASE UNIT POWER ON.
- 3. PRESS THE MAST UP AND MAST DOWN BUTTONS SIMULTANEOUSLY FOR ONE SECOND. THE LED ON THE HHRC WILL FLASH RED AND GREEN.

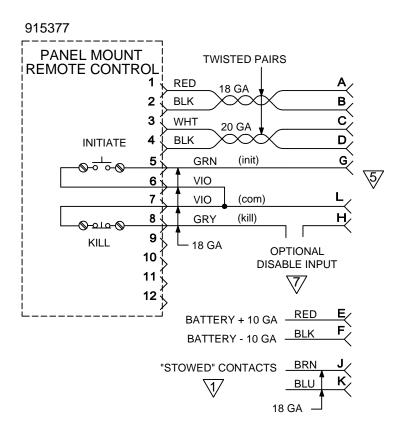


		REVISIONS		
ECN	REV	DESCRIPTION	DATE	BY/APPVL
10207	00	NEW	09-07-10	DJB/JDN

PANEL MOUNT (NFPA) ONLY



KIT 4236713

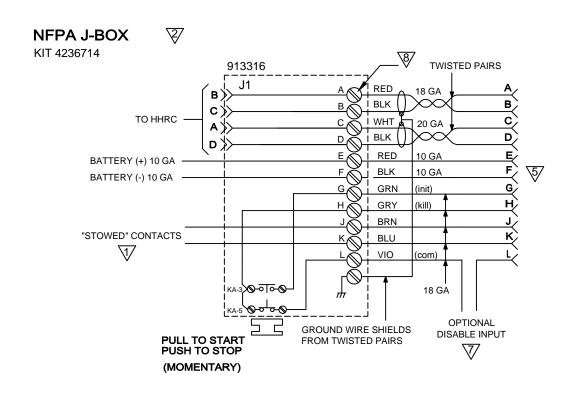


NOTES

- USE SW2 POSITION 1 ON BASE BOARD TO SELECT OPEN OR CLOSED WHEN NESTED. (SOFTWARE 6.3 AND HIGHER)
 - (SOF I WARE 6.3 AND RIGHER)
 - SW2-1 OPEN = CONTACTS CLOSED WHEN NESTED
 - SW2-1 CLOSED = CONTACTS OPEN WHEN NESTED.
 - 2 AMPS MAX CURRENT, 20 GA. MINIMUM CONDUCTOR.
- 2. SW2 POSITION 2 ON BASE BOARD MUST BE OPEN (NFPA MODE)
 3. SW2 POSITION 2 ON BASE BOARD MUST BE CLOSED (STANDARD MODE)
- REMOVE JUMPER(S) IF REPLACED BY PARKING BRAKE INTERLOCK. G-H CLOSED WHEN BRAKE "ON". AVAILABLE IN STANDARD MODE ONLY.
- VERTICAL: 4032502 (30 FT. CABLE), 4032503 (50 FT. CABLE) ROOF-MOUNT: 4032505 (30 FT. CABLE), 4032506 (50 FT. CABLE)
- 6. 4032101 (20 FT. CABLE), 4032102 (50 FT. CABLE)
- 7. OPTIONAL DISABLE INPUT, CUSTOMER SUPPLIED CONTACTS. MUST HAVE CONTINUITY TO FUNCTION. WILL NOT ALLOW OPERATION IF OPEN, ACTS AS EMERGENCY STOP.
- 8. 4.4in-lbs, 0.5Nm
- 9. 20 in-lbs, 2.3Nm

AutoCAD Drawing: NS J-Box Wiring.DWG	UNLESS OTHERWISE SPECIFIED DIMENSIONS ARE IN INCHES	THIS DOCUMENT CONTA PROPRIETARY INFORMA AND SHALL NOT BE USED REPRODUCED OR ITS CO	TION OR	WILL BUF)	N EMPLOYEE OWNED COMPANY ORRVILLE,OHIO
	TOLERANCES ON: DECIMALS ANGLES	DISCLOSED IN WHOLE O	RIN	NEXT ASS'Y		
FINISH	0 = ± ± 1/2* 00 = ± 000 = ±	WRITTEN CONSENT OF T WILL-BURT COMPANY. FOR LOGISTICAL SUPPO	DESC. NIGHTSCAN CHIEF VERTICAL NF			
	FRACTIONS ±	SIGNATURE	DATE	SINGLE HARD-WIRED PANEL MOUNT		
	BREAK ALL SHARP CORNERS	DR.BY DJB		SIZE DWG	No.	WD-72021
	125/ ON ALL MACHINED SURFACES	CK.BY JDN		B		VVD-72021
		APP.BY		SCALE NT	<u>.</u>	SHEET 1 OF 1

REVISIONS					
ECN	REV	DESCRIPTION	DATE	BY/APPVL	
10207	00	NEW	09-07-10	DJB/JDN	



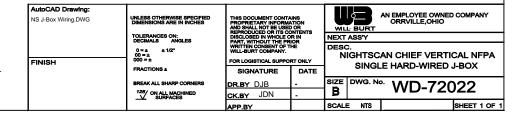
NOTES

 USE SW2 POSITION 1 ON BASE BOARD TO SELECT OPEN OR CLOSED WHEN NESTED. (SOFTWARE 6.3 AND HIGHER)

SW2-1 OPEN = CONTACTS CLOSED WHEN NESTED

SW2-1 CLOSED = CONTACTS OPEN WHEN NESTED.

- 2. SW2 POSITION 2 ON BASE BOARD MUST BE OPEN (NFPA MODE)
- 3. SW2 POSITION 2 ON BASE BOARD MUST BE CLOSED (STANDARD MODE)
- 4. REMOVE JUMPER(S) IF REPLACED BY PARKING BRAKE INTERLOCK. G-H CLOSED WHEN BRAKE "ON". AVAILABLE IN STANDARD MODE ONLY.
- 5. VERTICAL: 4032502 (30 FT. CABLE), 4032503 (50 FT. CABLE) ROOF-MOUNT: 4032505 (30 FT. CABLE), 4032506 (50 FT. CABLE)
- 6. 4032101 (20 FT. CABLE), 4032102 (50 FT. CABLE)
- 7. OPTIONAL DISABLE INPUT, CUSTOMER SUPPLIED CONTACTS. MUST HAVE CONTINUITY TO FUNCTION. WILL NOT ALLOW OPERATION IF OPEN, ACTS AS EMERGENCY STOP.
- 8. 4.4in-lbs, 0.5Nm
- 9. 20 in-lbs, 2.3Nm



REVISIONS					
ECN	REV	DESCRIPTION	DATE	BY/APPVL	
10207	00	NEW	09-07-10	DJB/JDN	

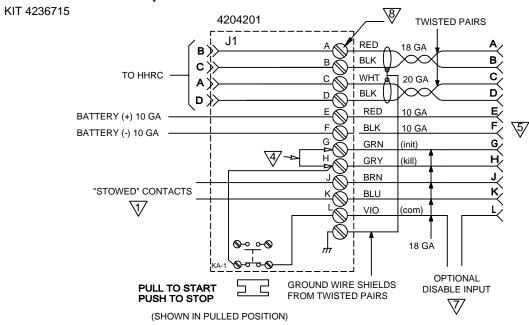
AN EMPLOYEE OWNED COMPANY ORRVILLE, OHIO

WD-72023

SHEET 1 OF 1

SINGLE HARD-WIRED J-BOX





NOTES


1. USE SW2 POSITION 1 ON BASE BOARD TO SELECT OPEN OR CLOSED WHEN NESTED.

(SOFTWARE 6.3 AND HIGHER)

SW2-1 OPEN = CONTACTS CLOSED WHEN NESTED

SW2-1 CLOSED = CONTACTS OPEN WHEN NESTED.

- 2. SW2 POSITION 2 ON BASE BOARD MUST BE OPEN (NFPA MODE)
- 3. SW2 POSITION 2 ON BASE BOARD MUST BE CLOSED (STANDARD MODE)
- 4. REMOVE JUMPER(S) IF REPLACED BY PARKING BRAKE INTERLOCK. G-H CLOSED WHEN BRAKE "ON". AVAILABLE IN STANDARD MODE ONLY.
- 5. VERTICAL: 4032502 (30 FT. CABLE), 4032503 (50 FT. CABLE) ROOF-MOUNT: 4032505 (30 FT. CABLE), 4032506 (50 FT. CABLE)
- 6. 4032101 (20 FT. CABLE), 4032102 (50 FT. CABLE)
- 7. OPTIONAL DISABLE INPUT, CUSTOMER SUPPLIED CONTACTS. MUST HAVE CONTINUITY TO FUNCTION. WILL NOT ALLOW OPERATION IF OPEN, ACTS AS EMERGENCY STOP.
- 8. 4.4in-lbs, 0.5Nm
- 9. 20 in-lbs, 2.3Nm

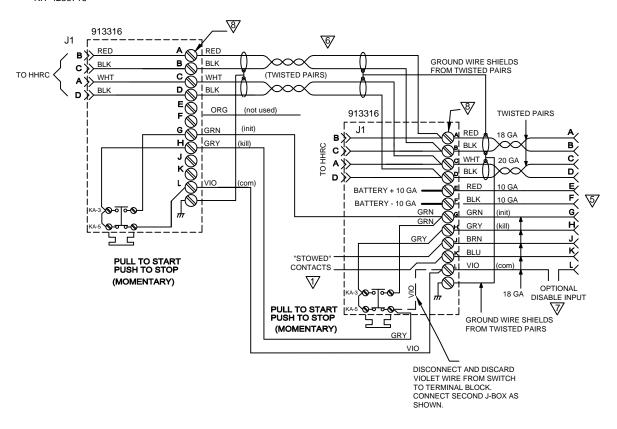


	REVISIONS					
ECN	REV	DESCRIPTION	DATE	BY/APPVL		
10207	00	NEW	09-07-10	DJB/JDN		

(2) NFPA J-BOXES

 \forall

KIT 4236716




NOTES

 USE SW2 POSITION 1 ON BASE BOARD TO SELECT OPEN OR CLOSED WHEN NESTED. (SOFTWARE 6.3 AND HIGHER)

SW2-1 OPEN = CONTACTS CLOSED WHEN NESTED SW2-1 CLOSED = CONTACTS OPEN WHEN NESTED.

2 AMPS MAX CURRENT, 20 GA. MINIMUM CONDUCTOR.

- 2. SW2 POSITION 2 ON BASE BOARD MUST BE OPEN (NFPA MODE)
- 3. SW2 POSITION 2 ON BASE BOARD MUST BE CLOSED (STANDARD MODE)
- REMOVE JUMPER(S) IF REPLACED BY PARKING BRAKE INTERLOCK. G-H CLOSED WHEN BRAKE "ON".
 AVAILABLE IN STANDARD MODE ONLY.
- VERTICAL: 4032502 (30 FT. CABLE), 4032503 (50 FT. CABLE) ROOF-MOUNT: 4032505 (30 FT. CABLE), 4032506 (50 FT. CABLE)
- 6. 4032101 (20 FT. CABLE), 4032102 (50 FT. CABLE)
- 7. OPTIONAL DISABLE INPUT, CUSTOMER SUPPLIED CONTACTS. MUST HAVE CONTINUITY TO FUNCTION. WILL NOT ALLOW OPERATION IF OPEN, ACTS AS EMERGENCY STOP.
- 8. 4.4in-lbs, 0.5Nm
- 9. 20 in-lbs, 2.3Nm



AN EMPLOYEE OWNED COMPANY ORRVILLE,OHIO
NEXT ASSY
DESC.
NIGHTSCAN CHIEF VERTICAL NFPA
TWO HARD-WIRED J-BOXES

WILL-BURT COMPANY.

NIGHTSCAN CHIEF VERTICAL NFPA

TWO HARD-WIRED J-BOXES

TWO HARD-WIRED J-BOXES

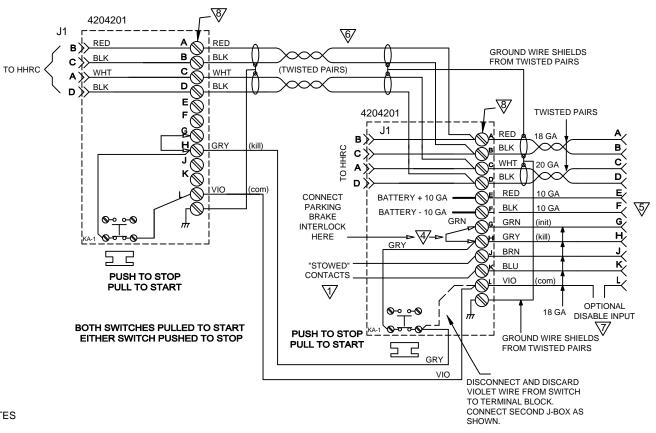
SIZE DWG. No. WD-72025

SCALE NTS SHEET 1 OF 1

	REVISIONS					
ECN	REV	DESCRIPTION	DATE	BY/APPVL		
10207	00	NEW	09-07-10	DJB/JDN		

(2) STANDARD J-BOXES ③

KIT 4236717



NOTES

1. USE SW2 POSITION 1 ON BASE BOARD TO SELECT OPEN OR CLOSED WHEN NESTED. (SOFTWARE 6.3 AND HIGHER)

SW2-1 OPEN = CONTACTS CLOSED WHEN NESTED SW2-1 CLOSED = CONTACTS OPEN WHEN NESTED.

2 AMPS MAX CURRENT, 20 GA, MINIMUM CONDUCTOR.

- 2. SW2 POSITION 2 ON BASE BOARD MUST BE OPEN (NFPA MODE)
- 3. SW2 POSITION 2 ON BASE BOARD MUST BE CLOSED (STANDARD MODE)
- 4. REMOVE JUMPER(S) IF REPLACED BY PARKING BRAKE INTERLOCK. G-H CLOSED WHEN BRAKE "ON". AVAILABLE IN STANDARD MODE ONLY.
- 5. VERTICAL: 4032502 (30 FT. CABLE), 4032503 (50 FT. CABLE) ROOF-MOUNT: 4032505 (30 FT. CABLE), 4032506 (50 FT. CABLE)
- 6. 4032101 (20 FT. CABLE), 4032102 (50 FT. CABLE)
- 7. OPTIONAL DISABLE INPUT, CUSTOMER SUPPLIED CONTACTS. MUST HAVE CONTINUITY TO FUNCTION. WILL NOT ALLOW OPERATION IF OPEN, ACTS AS EMERGENCY STOP.
- 8. 4.4in-lbs, 0.5Nm
- 9. 20 in-lbs, 2.3Nm

AutoCAD Drawing: NS J-Box Wiring.DWG FINISH FRACTIONS ± BREAK ALL SHARP CORNERS ON ALL MACHINED SURFACES

NEXT ASS'Y

DR.BY DJB

APP.BY

CK.BY JDN

AN EMPLOYEE OWNED COMPANY ORRVILLE, OHIO WILL BURT

NIGHTSCAN CHIEF VERTICAL STANDARD

FOR LOGISTICAL SUPPORT ONLY TWO HARD-WIRED J-BOXES SIGNATURE

SIZE DWG. No. WD-72026 В

SHEET 1 OF 1 SCALE NTS