





Watch Product Video



Visit Corporate Website



**Download** Product Brochure



Watch Corporate Video

Will-Burt is the world's leading manufacturer of light towers. A line of fully integrated mobile lighting towers, the Night Scan<sup>®</sup> HDT Series, has been designed specifically for the towing, recovery and service truck industry.

The Night Scan<sup>®</sup> HDT Series has been engineered and manufactured in the USA for the harsh environments and extreme conditions experienced by the your industry. Field proven across the country and around the world, the Night Scan<sup>®</sup> HDT is ready to become an important tool in your arsenal of equipment, improving the safety and efficiency of operations by turning night into day.





- Safety of nighttime recovery operations is enhanced with 360° of overhead light...turning night into day!
- Speed of safe recovery operations is increased with lighting that is in place and on in 15 seconds
- · Years of service with maintenance-free design
- Fast Return on Investment
  - Increase your Revenue
  - Average charge per hour = \$250
- Record recovery scene events
- Proof for insurance
- Accurate billing

- Eliminates the need for a lighting trailer light is always with the wrecker
- No generator required and self-contained system
- Retrofit to existing vehicle or install on a new build with small footprint
- Easy and fast operation with automatic deployment and stowing
- LED lights with a limited lifetime warranty Night Scan X200, XL200 and Sirion

#### **CONTENTS**









NIGHT SCAN® LED LAMPS......13





NIGHT SCAN HDT SCENE LIGHTING ......14



ROLLBACKS, TOW & UTILITY TRUCKS NIGHT SCAN<sup>®</sup> CHIEF HDT & CHIEF VERTICAL HDT...... 10-11







### NIGHT SCAN<sup>®</sup> POWERLITE HDT

### **HEAVY WRECKERS & LARGE TRUCKS**

#### **ESSENTIAL FEATURES**

- · Improves nighttime safety and efficiency
- Increases Revenue
- · No generator required, works from vehicle power
- Generates up to 220,000 lumens with optional Sirion LED light package featuring triple coverage optics
- Full indepedent rotation and tilt of both banks of lights - 360° of light
- Rapid recovery scene illumination in 15 seconds with the touch of one button
- Includes everything needed for installation
- For new installs or retrofit
- Optional wireless remote
- · Optional video and recording

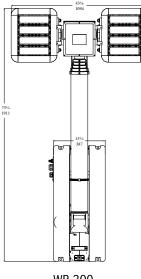
Powerlite HDT	WB 300	XL 200	Sirion
Height Extended		15 ft.	
Total Lumens	90,000	120,000	220,000
Weight		175 lbs.	
Footprint of Stowed System	75¼" L x 43½" W x 12" H		
Tower Warranty	2 Years		
Light Warranty	2 Years Limited Lifetime		
Color Option	Standard color white. Black option for additional charge.		



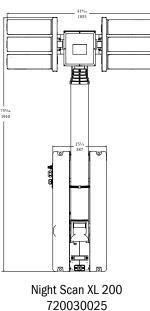
### **HEAVY WRECKERS & LARGE TRUCKS**

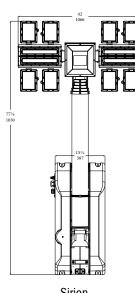


#### **INSTALLATION DIMENSIONS**



WB 300 720030054





Sirion 720030034



Handheld Wired

Controller



*Optional* Universal Wireless Controller



*Optional* LED Beacon Lights (Amber, Blue, Clear, Red or Green)

### NIGHT SCAN<sup>®</sup> POWERLITE VERTICAL HDT

#### **ESSENTIAL FEATURES**

- Improves nighttime safety and efficiency
- Increases Revenue
- No generator required, works from vehicle power
- Needs only 12" for installation
- Generates up to 220,000 lumens with optional Sirion LED light package featuring triple coverage optics
- Full indepedent rotation and tilt of both banks of lights 360° of light
- Rapid recovery scene illumination in 15 seconds with the touch of one button
- · Includes everything needed for installation
- For new installs or retrofit
- Optional wireless remote
- Optional video and recording

#### **SPECIFICATIONS**

Powerlite Vertical HDT	WB 300	XL 200	Sirion
Height Extended		15 ft.	
Total Lumens	90,000	120,000	220,000
Weight		175 lbs.	
Footprint of Stowed System	70¾" L x 43¼" W x 12" D		
Tower Warranty	2 Years		
Light Warranty	2 Years Limited Lifetime		
Color Option	Standard color white. Black option for additional charge.		

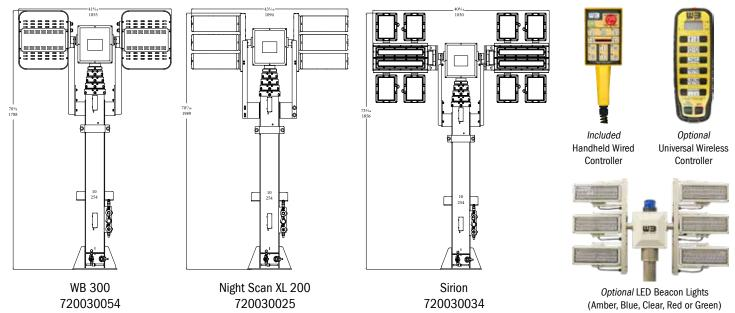


## **HEAVY WRECKERS & LARGE TRUCKS**

### **HEAVY WRECKERS & LARGE TRUCKS**



#### **INSTALLATION DIMENSIONS**



### NIGHT SCAN® POWERLITE PROFILER HDT

#### **ESSENTIAL FEATURES**

- · Improves nighttime safety and efficiency
- Increases Revenue
- · No generator required, works from vehicle power
- Narrow profile saves space
- Generates up to 110,000 lumens with optional Sirion LED light package featuring triple coverage optics
- · Full rotation and tilt control of lights
- Rapid recovery scene illumination in 15 seconds with the touch of one button
- · Includes everything needed for installation
- · For new installs or retrofit
- Optional wireless remote

### **HEAVY WRECKERS & LARGE TRUCKS**

#### **SPECIFICATIONS**

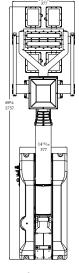
Powerlite Profiler HDT	XL 200	Sirion
Height Extended	12 ft.	
Total Lumens	60,000 110,000	
Weight	165	lbs.
Footprint of Stowed System	78%" L x 20¼" W x 13¼" D	
Tower Warranty	2 Ye	ears
Light Warranty	Limited	Lifetime
Color Option	tion Standard color white. Black option for additional cha	

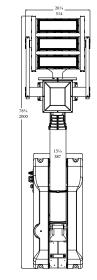


### **HEAVY WRECKERS & LARGE TRUCKS**



#### **INSTALLATION DIMENSIONS**





Sirion 721088015



721560057



Included Handheld Wired Controller

Optional Universal Wireless Controller

### NIGHT SCAN® CHIEF HDT

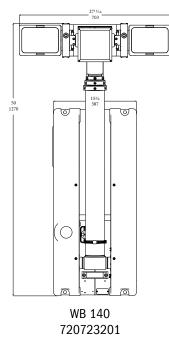
#### **ESSENTIAL FEATURES**

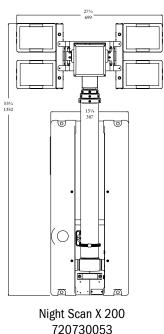
- Improves nighttime safety and efficiency
- Increase Revenue
- No generator required, works from vehicle power
- · Built-in compressor no truck air needed
- Generates up to 80,000 lumens with Night Scan X 200 Spot and Flood LED lights
- Full rotation and tilt of both lights
- Rapid recovery scene illumination
- · Includes everything needed for installation
- For new installs or retrofit
- Optional wireless remote
- Optional video and recording

#### **SPECIFICATIONS**

Chief HDT	WB 140	X 200	
Height Extended	7.5 ft.		
Total Lumens	28,000	80,000	
Weight	95 lbs.	122 lbs.	
Footprint of Stowed System	51 <sup>13</sup> ⁄16" L x 28¼" W x 9¾" D	53¼" L x 27½" W x 9¾" D	
Tower Warranty	2 Years		
Light Warranty	5 Years	Limited Lifetime	

#### **INSTALLATION DIMENSIONS**







Handheld Wired Controller







Optional LED Beacon Lights (Amber, Blue, Clear, Red or Green)

### **ROLLBACKS, TOW & UTILITY TRUCKS**



**ROLLBACKS, TOW & UTILITY TRUCKS** 

### NIGHT SCAN® CHIEF VERTICAL HDT

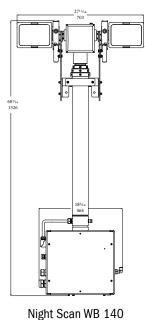
#### **ESSENTIAL FEATURES**

- Improves nighttime safety and efficiency
- Increases Revenue
- No generator required, works from vehicle power
- Narrow profile saves space
- Generates up to 80,000 lumens with Night Scan X 200 Spot and Flood LED lights
- · Full rotation and tilt control of lights
- Rapid recovery scene illumination in 15 seconds with the touch of one button
- Includes everything needed for installation
- · For new installs or retrofit
- Optional wireless remote

#### **SPECIFICATIONS**

<b>Chief Vertical HDT</b>	WB 140	X 200	
Height Extended	7.5 ft.		
Total Lumens	28,000	80,000	
Weight	95 lbs.	122 lbs.	
Footprint of Stowed System	51 <sup>13</sup> ⁄16" L x 28¼" W x 9¾" D	53¼" L x 27½" W x 9¾" D	
Tower Warranty	2 Years		
Light Warranty	5 Years	Limited Lifetime	

#### **INSTALLATION DIMENSIONS**



720088079

Night Scan X 200

720088085



Handheld Wired

Controller





Optional Universal Wireless Controller

Optional LED Beacon Lights (Amber, Blue, Clear, Red or Green)

### NIGHT SCAN<sup>®</sup> CHIEF PROFILER HDT

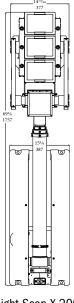
#### **ESSENTIAL FEATURES**

- · Improves nighttime safety and efficiency
- Increases Revenue
- · No generator required, works from vehicle power
- Narrow profile saves space
- Built-in compressor no truck air needed
- Generates up to 60,000 lumens with Night Scan X 200 Spot and Flood LED lights
- · Full rotation and tilt control of lights
- Rapid recovery scene illumination
- · Includes everything needed for installation
- For new installs or retrofit
- Optional wireless remote

#### **SPECIFICATIONS**

Chief Profiler HDT	X 200
Height Extended	7.5 ft.
Total Lumens	60,000
Weight	122 lbs.
Footprint of Stowed System	53¼" L x 27½" W x 9¾" D
Tower Warranty	2 Years
Light Warranty	Limited Lifetime

#### **INSTALLATION DIMENSIONS**



Night Scan X 200 720795051



*Included* Handheld Wired Controller



Optional

**Universal Wireless** 

Controller



Optional LED Beacon Lights (Amber, Blue, Clear, Red or Green)

### **ROLLBACKS, TOW & UTILITY TRUCKS**



### NIGHT SCAN® LED LAMPS

Night Scan® X200, XL200 and Sirion LED lamps are the only LED scene lights designed specifically for Night Scan light towers. These lamps are engineered to optimize the



inherent benefits of Night Scan towers, producing more light, using less power, and covering larger areas. Reliable in extreme environments, Night Scan LED lamps are IP69K rated for high-pressure spray and are submersible under water. Both lights carry a limited lifetime warranty.

11000
禄君
ood


-30 ft

250 ft

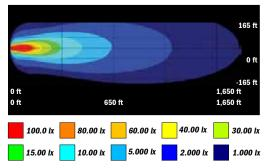
0 ft

500 ft

Model	XL200	
Raw Lumens	20,000 each	
Effective Lumens	11,362 each	
Warranty	Limited Lifetime	
Optics	Double - Spot / Flood	













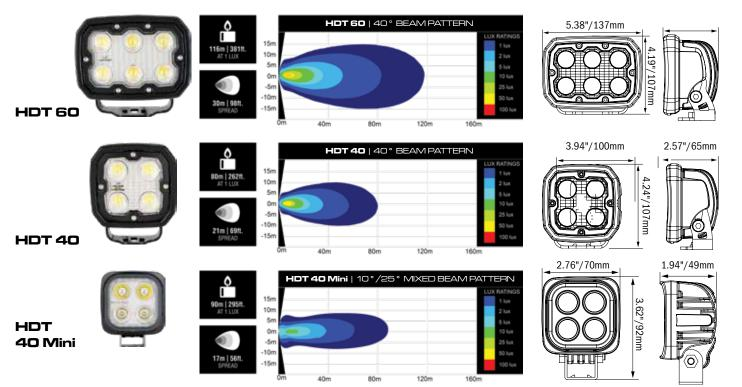
### NIGHT SCAN HDT SCENE LIGHTING

The Night Scan line of rugged, Heavy-Duty Towing LED Lights are built for your world. The tough and compact, aluminum housing coupled with ultra-bright Cree LEDs makes it the perfect light for any application. From fog lights to roof rack, work light and reverse lighting, Night Scan's HDT LED lights combine usability with affordability to create the ultimate lighting solution. The HDT Series lights come standard with a single bolt mounting bracket, wiring harness, and 2-year warranty.

#### ESSENTIAL FEATURES

- Cast Aluminum Housings & Polycarbonate Lenses
- Extreme Output / Long-Life LEDs
- Water-proof (IP69k) Housing with Weather-proof Connectors
- Two-year Warranty
- Ultra Bright Cree LEDs
- Single Bolt Trunnion Bracket

### **ENGINEERING SPECIFICATIONS**





#### **SPECIFICATIONS**

Model	WB 140	HDT 60	HDT 40	HDT 40 Mini
LED	(27) 1.8W	(6) 5W CREE	(4) 5W CREE	(4) 3W CREE
Beam Pattern	60°	40°	40°	10°/25° Mixed Beam
Raw Lumens (Im)	14,000	3,686	2,112	2,000
Effective Lumens (Im)	8,350	2,590	1,480	950
Usable Light Distance at 1 Lux	328 ft. / 100m	381 ft. / 116m	262 ft. / 80m	295 ft. / 90m
Watts	50W	30W	20W	12W
Amp Draw @12V	4.2A	2.5A	1.67A	1A
Input Voltage	10-32V DC	11-65V DC	11-65V DC	11-65V DC
Size (W x H x D)	7.60" x 5.55" x 1.65"	5.38" x 4.19" x 2.72"	3.94" x 4.42" x 2.57"	2.75" x 3.62" x 1.94"
Weight	2.75 lb / 1.25 kg	2.63 lb / 1.2 kg	1.50 lb / .68 kg	.88 lb / 0.4 kg

### NIGHT SCAN HDT UNITE MODULAR LED LIGHT BAR

The Night Scan HDT Unite Modular LED Light Bar System brings lighting power and customization to the forefront with extensive configuration possibilities. Choose a Length (12", 20", 30", 40" 50"), Straight or Curved Mounting Rail. Then choose any combination of 3" LED Modules White or Amber, Spot or Flood that each slide-on and connect with no tedious wiring.



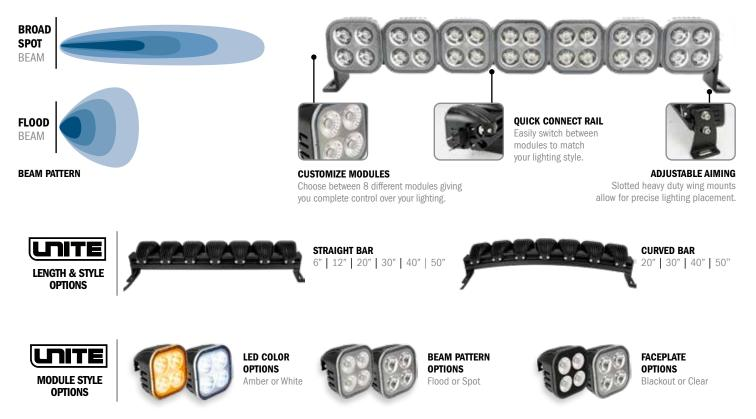
### **ESSENTIAL FEATURES**

- Endless Lighting Configurations
- Straight And Curved Bar Styles
- Amber and White LED Options
- Spot And Flood Beam Pattern Options
- Clear And Black-Out Faceplate Styles
- 6", 12", 20", 30", 40", 50" Lengths
- Adjustable Aiming End Cap Wing Mounts
- Quick Connect Rail System
- IP-68/69K Rated Housing

### **SPECIFICATIONS (PER MODEL)**

Model	White LED	Amber LED	
LED	5W CREE	3W CREE Amber	
Raw Lumens	2,112lm	510lm	
Watts	20W	12W	
Amp Draw	1.67A	1A	
Input Voltage	11-32V DC		
IP Rating	IP68/69K		
Dimensions	2.76" x 2.76" x 2.76"		
Beam Pattern	Broad Spot & Flood		
Length Options	6", 12", 20", 30", 40", 50"		
Warranty	Limited Lifetime		

### UNITE MODULAR LED LIGHT BAR



# CONTACT YOUR SALES REPRESENTATIVE TODAY





**Contact Us** Complete a Contact Form

#### WILL-BURT NORTH AMERICA WORLD HEADQUARTERS

401 Collins Boulevard, Orrville, OH USA 44667 Telephone: +1 330 682 7015 Mast Customer Service: +1 330 684 4000 Fax: +1 330 684 1190 Email: info@willburt.com

INTEGRATED TOWER SYSTEMS A WILL-BURT COMPANY 2703 Dawson Road, Tulsa, 0K 74110 Telephone: +1 800 850 8535 Fax: +1 918 749 8537 Email: programs@itstowers.com GERMANY Fischergasse 25 D-91344 Waischenfeld Germany Telephone: +49 9202 180 Fax: +49 9202 1811 / Email: info@willburt.com

WILL-BURT

WILL-BURT ASIA SINGAPORE SALES OFFICE

1 Fullerton Road, #02-01 One Fullerton, Singapore 049213 Telephone: +65 6832 5689 Fax: +65 6722 0664 / Email: info@willburt.com

#### WILL-BURT

UNITED KINGDOM Unit 5b, Station Approach Four Marks, Alton Hampshire, GU34 5HN, United Kingdom Telephone: +44 (0) 1403 265532 Fax: +44 (0) 1403 259072 / Email: info@willburt.com

WILL-BURT

TURKIYE Ahi Evran OSB Mahallesi, Nahcivan Caddesi, No: 8/2, Sincan, Ankara 06935 Email: info@willburt.com

The Will-Burt Company, headquartered in Orrville, Ohio, USA, is the world's premier manufacturer of mobile telescoping masts, towers and pan and tilt positioners. We offer virtually every mobile payload elevation and integration solution for defense, government, first responders, cellular and mobile, broadcast, energy production and other markets. Will-Burt also offers contract manufacturing, metal fabrication, powder-coating, and rapid prototyping services. Will-Burt is an international company with offices and manufacturing in the USA, England, and Germany along with offices in Singapore and a joint venture in Turkey. All Will-Burt Company manufacturing locations are backed by a certified ISO 9001:2015 Quality Management System. Incorporated in 1918, Will-Burt is 100% employee-owned and is classified as a small business.

